

Real Estate Report on Lands and Properties Sector Transactions Second Half 2019-2020

Real Estate Transactions of the Lands and Properties Sectors exceeded AED 2.120 billion in the Second Half of 2020. Based on the Annual Report issued by the Lands and Properties Sector, a large number of various Real Estate Transactions were recorded, such as Sales and Mortgages of plots, Documentation and Transfer. This included 1,031 *sales* with a value exceeding AED 637 million, 282 *mortgages* with total value of their contracts exceeding AED 1.254 billion and 289 *transfer* transactions with the total value of their market contracts exceeding AED 227 million.

Ras Al Khaimah Real Estate Transactions	Second Half 2019	Percentage	Second Half 2020	Percentage	Direction &
Land of the control o	2000				Percentage of Change
Real Estate Sales Volume	604,976,394	44%	637,452,183	30%	5%
Real Estate Mortgages Volume	458,722,191	33%	1,254,884,602	59%	174%
Market Value of Transfers	322,513,442	23%	227,924,813	11%	-29%
Total Transactions	1,386,212,027	100%	2,120,261,598	100%	53%
Real Estate Sales Number	994	61%	1,031	64%	4%
Real Estate Mortgages Number	282	17%	282	18%	0%
Number of Transfers	355	22%	289	18%	-19%
Total Number of Real Estate	1,631	100%	1,602	100%	-2%
Transactions	1,031	100%	1,602		
Top Region in Terms of Real Estate	Al Jazeera Al		Al Jazeera Al		
Transaction Value	Hamra		Hamra		

Table No. (1)

In Table No. (1), we notice an increase in the Total <u>Value</u> of Real Estate Transactions in the Second Half of 2020 compared to the Second Half of 2019 by 53%, offset by a decrease in the Total <u>Number</u> of Real Estate Transactions by 2%. We also note that the <u>Value</u> of Mortgages increased dramatically by 174% in the Second Half of 2020 compared to the Second Half of 2019.

Statistics Office

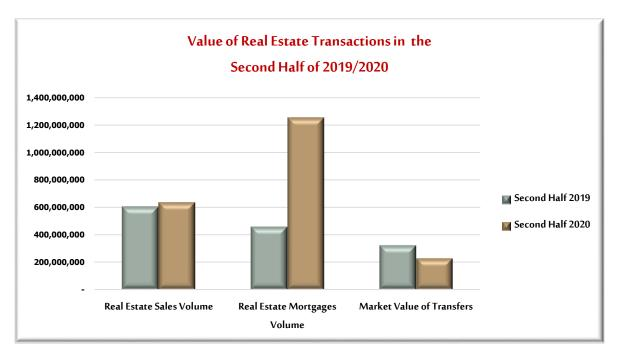


Figure No. (1)

Popular Areas according to Real Estate Trading in the Second Half of 2019/2020

Ras Al Khaimah registered the most Traded Regions in terms of Real Estate Transactions in the Second Half of 2020 are: Al Jazeera Al Hamra, Julphar and Al Dhait. While the most Traded Regions in terms of Real Estate Transactions in the Second Half of 2019 are: Al Jazeera Al Hamra, Al Arqoub and Al Dhait. Al Jazeera Al Hamra topped the regions with sales amounting to more than AED 240 million in Second Half of 2020, and more than AED 238 million in Second Half of 2019, with an increase of 1%.

Al Jazeera Al Hamra leads Real Estate Transactions by Value in the Second Half of 2019-2020

Region	Al Jazeera Al Hamra	Al Arqoup	Al Dhait	Total Sales in the Three Regions	Total Sales in all Regions
Sales Value in the Second Half of 2019	238,395,539	46,718,983	37,940,000	323,054,522	604,976,394
Number of Sales	243	16	54	313	994
Region	Al Jazeera Al Hamra	Julphar	Al Dhait	Total Sales in the Three Regions	Total Sales in all Regions
Sales Value in the Second Half of 2020	240,608,901	36,348,000	33,580,000	310,536,901	637,452,183
Number of Sales	257	66	45	368	1,031
Direction & Percentage of Change in Sales Value	1%	-	-11%	-4%	5%

Table No. (2)

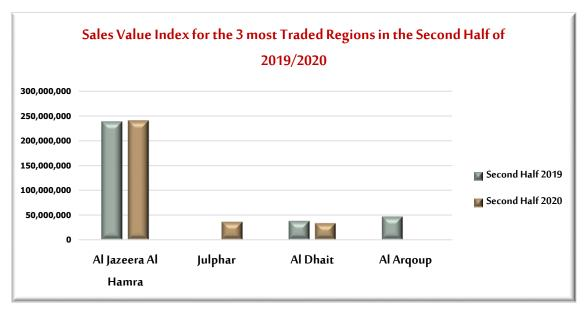


Figure No. (2)

Statistics Office

Value of Real Estate Sales according to Property Use in the Second Half of 2019/2020

Property Use	Sales Value in the Second Half of 2019	Number of Sales	Percentage	Sales Value in the Second Half of 2020	Number of Sales	Percentage	Direction & Percentage of Change in Sales Value
Commercial Lands	9,813,500	15	1.5%	9,001,546	16	1.6%	-8%
Agricultural Lands	24,453,500	29	2.9%	42,876,805	51	4.9%	75%
Popular Houses	4,720,000	18	1.8%	3,210,000	9	0.9%	-32%
Free Residential Lands	105,884,020	339	34.1%	113,567,560	355	34.4%	7%
Built Residential Lands	158,614,828	250	25.2%	194,303,802	256	24.8%	23%
Apartments (Investment)	110,485,734	199	20.0%	70,740,354	186	18.0%	-36%
Villas (Investment)	55,121,118	54	5.4%	95,115,912	63	6.1%	73%
Commercial Residential Lands	34,465,000	40	4.0%	34,860,000	43	4.2%	1%
Investment Residential Lands	18,750,000	45	4.5%	33,800,000	45	4.4%	80%
Touristic Lands	-	-	-	33,182,832	1	0.1%	-
Industrial Lands	80,400,000	2	0.2%	4,000,000	2	0.2%	-95%
Commercial Unit	2,268,694	3	0.3%	2,793,372	4	0.4%	23%

Table No. (3)

We notice in Table No. (3) a dramatic decrease in Sales Value for Second Half of 2020 compared to Second Half of 2019 for Industrial Lands. An increase in Sales Value for Second Half of 2020 compared to Second Half of 2019 for Investment Residential Lands by 80%, Agricultural Lands by 75%, and Investment Villas by 73%.

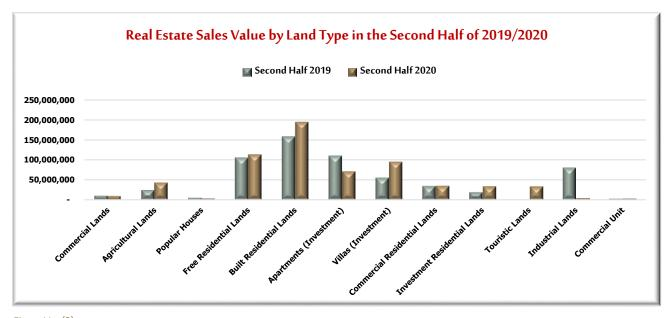



Figure No. (3)

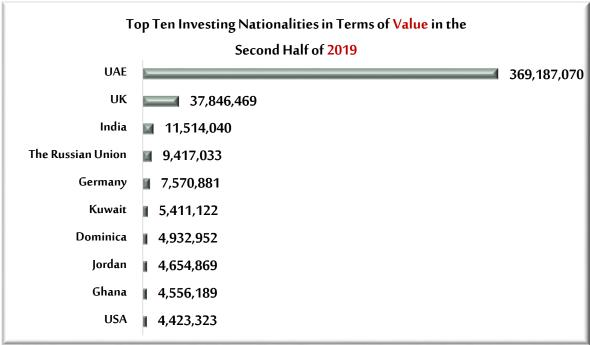
Statistics Office

Real Estate Investors in Ras Al Khaimah

Top Ten Transacting Nationalities by Number and Value of Transaction in the Second Half of 2019 - 2020

Total Number of Investors in the Second Half of 2019 = 1,001





Statistics Office

Continued \ Real Estate Investors in Ras Al Khaimah

Total Number of Investors in the Second Half of 2020 = 1,032

